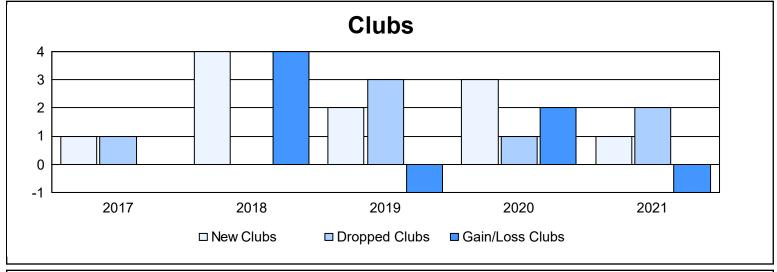
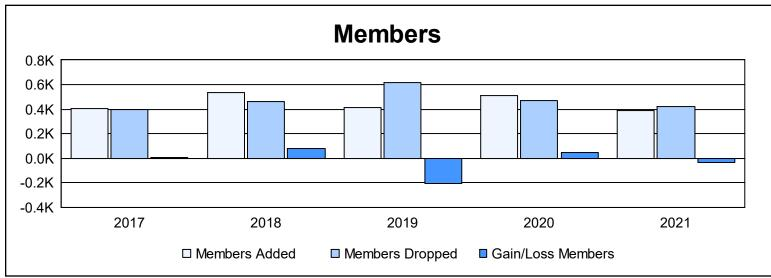
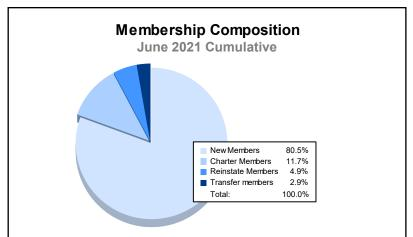
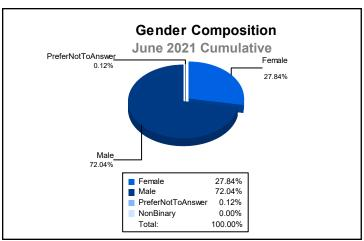
District 300D2 As of June 2021 Cumulative

Year	New Clubs	Dropped Clubs	Gain/ Loss Clubs	New Members	Charter Members	Reinstate Members	Transfer Members	Total Member Added	Total Members Dropped	Gain/ Loss Members
2016-2017	1	1	0	317	38	22	28	405	397	8
2017-2018	4	0	4	365	140	10	19	534	458	76
2018-2019	2	3	-1	292	67	33	19	411	613	-202
2019-2020	3	1	2	343	110	47	14	514	466	48
2020-2021	1	2	-1	310	45	19	11	385	423	-38
Average	2	1	1	325	80	26	18	450	471	-22









MBR0065 Page 2 of 2 5/10/2022 2:53:39AM